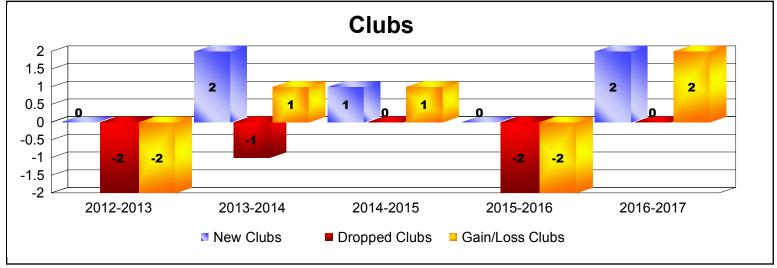
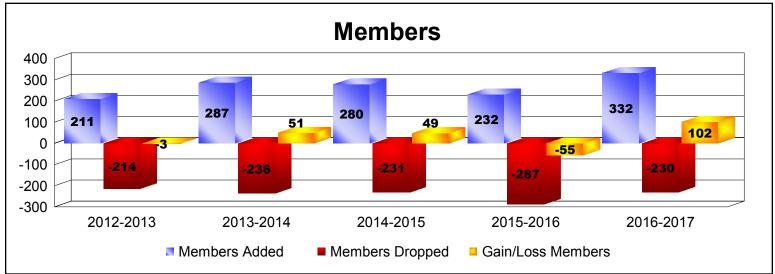
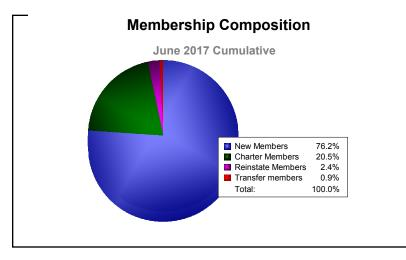
District 4 L4

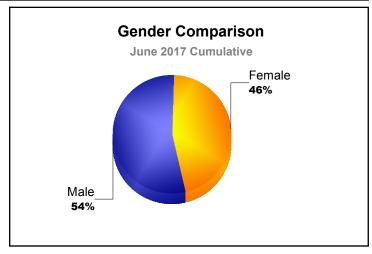
As of June 2017 Cumulative

Year	New Clubs	Dropped Clubs	Gain/ Loss Clubs	New Members	Charter Members	Reinstate Members	Transfer Members	Total Member Added	Total Members Dropped	Gain/ Loss Members
2012-2013	0	-2	-2	189	0	8	14	211	-214	-3
2013-2014	2	-1	1	225	44	14	4	287	-236	51
2014-2015	1	0	1	240	28	7	5	280	-231	49
2015-2016	0	-2	-2	213	0	9	10	232	-287	-55
2016-2017	2	0	2	253	68	8	3	332	-230	102
Average	1	-1	0	224	28	9	7	268	-240	29









MBR0065 Page 1 of 1 7/21/2017 12:52:23PM